

Datasheet

MB Series - 100W

Outdoor LED Driver Dimmable(US Standard)



Believe in the Power of Quality



PRODUCT:

FEATURES:

- Efficiency up to 92%
- PF>0.97,THD<7%
- Full power output within recommended operating voltage range
- Constant Current output
- Output current is manually adjustable
- 3 in 1 Dimming Function: 0-10V、PWM、 Resistor(Model S), Luminance decrease
- Lightning protection level : Difference module 6KV , Common mode 15KV
- IP67 rating for indoor and outdoor
- Protections: BOP, OTP, SCP, OVP- Dimming Interface
- Metal Housing Design with Functional Ground
- Warranty: 5 Years



CERTIFICATIONS:

APPLICATIONS:













LED Street lighting
LED Sports Lighting
LED Plant Grows Lighting
LED Industrial Lighting
LED fish aggregating Light

PRODUCT OVERVIEW:

The HJ-W100-MB series is an isolated two-stage circuit structure outdoor constant current drive power supply with a rated output power of 100W. Applying self-developed patented technology, the driving power supply has superior performance under a wide range of input and output conditions and has high power conversion efficiency, making it a green and carbon-reducing product. Its adjustable output current and precise dimming control are beneficial to LED lighting design; it has comprehensive active and passive protection functions, can effectively cope with various harsh working conditions, has high reliability and low defect rate, which helps reduce the cost of lighting manufacturers.

MODULE	Rated input voltage	Rated output power	Output voltage range	Recommended operating voltage	Adjustable range of output current	Power factor	T.H.D	Efficiency	Max. Case Temp.
HJ-W100-V56A-MB	120-277V	100W	25-56Vdc	36-56Vdc	1.3-2.8A	0.950	10.0%	90.5%	90°C
HJ-W100-V56S-MB	120-277V	100W	25-56Vdc	36-56Vdc	1.3-2.8A	0.950	10.0%	90.5%	90°C
HJ-W100-V143A-MB	120-277V	100W	71-143Vdc	95-143Vdc	0.5-1.05A	0.950	10.0%	92%	90°C
HJ-W100-V143S-MB	120-277V	100W	71-143Vdc	95-143Vdc	0.5-1.05A	0.950	10.0%	92%	90°C

Remarks: 1. Test conditions of the above parameters: Ta=25C, 230Vac input, full load operation for 30 minutes;

2. The driver can operate normally throughout the entire rated output voltage range, ensuring superior performance of the LED driver within the recommended operating voltage range.



INPUT:

Parameter	Min	Тур.	Max	Note
Rated input voltage	120Vac		277Vac	
Input voltage range	108Vac		305Vac	
Input frequency range	47Hz	50/60Hz	63Hz	
Input current			1.1A	120Vac, Full Load
Input power			115W	120Vac, Full Load
			50A	120Vac, Cold Start
Input surge current peak value			70A	230Vac, Cold Start
carrent peak value			90A	277Vac, Cold Start
	0.97	0.99		120Vac, Full Load
	0.95	0.97		230Vac, Full Load
Power factor	0.93	0.95		277Vac, Full Load
	0.9			120-277Vac 50/60Hz, 70-100% Load
		5%	7%	120Vac, Full Load
Total harmonic distortion		7%	9%	230Vac, Full Load
rotal narmonic distortion		10%	12%	277Vac, Full Load
			15%	120-277Vac 50/60Hz, 70-100% Load

Remark: All performance parameters are measured at an ambient temperature of 25°C and with the use of LED load, unless otherwise specified.



OUTPUT: HJ-100W-V56A/S-MB

Parameter	Min	Тур.	Max	Note
Output voltage range	25V		56V	
Rated output voltage	36V		56V	At the rated output voltage, the
Rated output current	1.3A		2.8A	maximum output power Po=Vo*Io=100W
Default factory output current		1.8A		
Current adjustment range	0.8A		2.8A	Refer to the AOC curve
Maximum no-load output voltage			80V	
	88.0%	88.5%		Input 120Vac, Output 36V/2.8A
	89.0%	89.5%		Input 230Vac, Output 36V/2.8A
	89.0%	89.5%		Input 277Vac, Output 36V/2.8A
Efficiency	88.0%	88.5%		Input 120Vac, Output 56V/1.8A
	90.0%	90.5%		Input 230Vac, Output 56V/1.8A
	90.0%	90.5%		Input 277Vac, Output 56V/1.8A
Current accuracy	-5%		+5%	100% load Constant Power Range
Output current ripple		5%	10%	ΔI=Ipk-pk/2/lo*100%
Startup current overshoot			10%	LED Load
Startup time	300ms		1000ms	100%Load@120-277Vac
Linear regulation rate	-3%		+3%	100%Load
Load regulation rate	-3%		+3%	100%Load
Temperature coefficient	-0.03%/℃		+0.03%/°C	Casing Temp. : 0-90°C
Over temperature protection	90℃		100℃	Casing temperature: Prolonged operation at the highest temperature will reduce the reliability of the power supply. Pay attention to heat dissipation when in use.
Short circuit protection			10W	Not damaged by prolonged short circuits, automatic recovery upon fault resolution.
Input undervoltage protection	96Vac	102Vac	108Vac	Derated output, returns to normal after the abnormal condition is resolved.

Remark: After adjusting the current, seal the adjustable potentiometer hole with 704 silicone, and cover it with the waterproof plug.



OUTPUT: HJ-100W-V143A/S-MB

Parameter	Min	Тур.	Max	Note
Output voltage range	75V		143V	
Rated output voltage	95V		143V	- At the rated output voltage, the maximum output
Rated output current	0.5A		1.05A	power Po=Vo*Io=100W
Default factory output current		0.7A		
Current adjustment range	0.35A		1.05A	Refer to the AOC curve
Maximum no-load output voltage			190V	
	89.5%	90%		Input 120Vac, Output 95V/1.05A
	91%	91.5%		Input 230Vac, Output 95V/1.05A
700	91%	91.5%		Input 277Vac, Output 95V/1.05A
Efficiency	89.5%	90%		Input 120Vac, Output 143V/0.7A
	91.5%	92%		Input 230Vac, Output 143V/0.7A
	91.5%	92%		Input 277Vac, Output 143V/0.7A
Current accuracy	-5%		+5%	100% load Constant Power Range
Output current ripple		7%	10%	ΔI=Ipk-pk/2/Io*100%
Startup current overshoot			10%	LED Load
Startup time	300ms		1000ms	100%Load@120-277Vac
Linear regulation rate	-3%		+3%	100%Load
Load regulation rate	-3%		+3%	100%Load
Temperature coefficient	-0.03%/ ℃		+0.03%/ ℃	Casing Temp. : 0-90℃
Over temperature protection	90°C		100°C	Casing temperature: Prolonged operation at the highest temperature will reduce the reliability of the power supply. Pay attention to heat dissipation when in use.
Short circuit protection			10W	Not damaged by prolonged short circuits, automatic recovery upon fault resolution.
Input undervoltage protection	96Vac	102Vac	108Vac	Derated output, returns to normal after the abnormal condition is resolved.

Remark: After adjusting the current, seal the adjustable potentiometer hole with 704 silicone, and cover it with the waterproof plug.



DIMMING

Parameter	Description	Min	Тур.	Max	Note
	External voltage range	0V		12V	DIM+ output 100uA current
	Recommended dimming voltage	1V		10V	
0.10V Director	Dimming output range	10%		100%	DIM+/DIM-reverse connection prohibited.
0-10V Dimming	Dimming cutoff voltage	0.35V	0.40V	0.50V	
	Dimming start voltage	0.50V	0.60V	0.70V	
	PWM High	9.8V		10.2V	DIM+ output 100uA current
	PWM Low	0V		0.3V	DIM+/DIM-reverse connection prohibited.
	PWM Frequency	500Hz		2KHz	
	Recommended dimming duty cycle	10%		100%	
PWM Dimming	Dimming output range	10%		100%	
	Dimming cutoff duty cycle	4.5%	5.0%	5.5%	
	Dimming start duty cycle	0Ω		100ΚΩ	
	External resistor	10%		100.0%	DIM+ output 100uA current
Resistor Dimming	Dimming output range	3.0ΚΩ	4.0ΚΩ	5.0ΚΩ	
	Dimming cutoff resistance	5ΚΩ	6.0ΚΩ	7ΚΩ	
	Dimming start resistance		Main output shuts down		Interface not damaged within 30 minutes.
Interface protection	Interface over voltage protection			400Vdc or 277Vac	Interface not damaged within 30 minutes.

Remarks:

- 1. The dimming interface can withstand voltages within 277Vac for a short period of time (within 30 minutes) without damage, and returns to normal after the fault is resolved; when the dimming interface is connected to AC mains power, the output current drops to half of the set current value. Construction workers can quickly identify and resolve faults based on this phenomenon to avoid permanent damage to the interface.
- 2. All performance parameters are typical values measured at an ambient temperature of 25°C and using an LED load, unless otherwise specified;
- 3. When the dimming line is not in use, please seal the dimming line connector with an insulating sleeve to prevent interference signals from causing damage to the dimming line and affecting the normal operation of the power supply.



OTHER:

Parameter	Description	Note
Estimation of Mean Time Between Failures (MTBF)	180,500 hours	230Vac, full load, ambient temperature 25°C (MIL-HDBK- 217F).
Lifetime	50,000 hours	230Vac, full load, Tc=75℃
International Protection	IP67	Suitable for dry and humid environments, avoid prolonged exposure to rain.
Maximum casing temperature	90℃	
Warranty	5 Years	Casing temperature (Tc point) not exceeding 75°C
Weight	585g	Net weight
Dimension	153mm*63mm*32mm	Length * Width * Height

ENVIRONMENT:

Parameter	Min	Тур.	Max	Note
Operating temperature	-40°C	60℃	90℃	Casing temperature
Operating humidity	10%RH		90%RH	No condensation
Storage temperature	-40°C	25℃	90℃	
Storage humidity	10%RH		90%RH	No condensation



Safety and EMC:

,		
Items	Standard	Note
CCC	GB 19510.14-2009、GB/T 17743-2021、GB 17625.1 -2022	
ENEC	EN 61347-1:2015 EN 61347-2-13:2014 EN 61347-2-13:2014/A1:2017	
СВ	IEC 61347-1, IEC 61347-2-13-2016	
CE	EN 61347-2-13:2014 EN61347- 1:2008+A1:2011+A2:2013	
UL	UL8750	
Conducted emission	EN 55015/GB 17743	Conducted emission Test &Radiated
Radiated emission	FCC Part 15 Subpart B	emission Test
Harmonics Current	EN 61000-3-2	Harmonic current emissions
Voltage flicker	EN 61000-3-3	Voltage Fluctuations & Flicker
ESD	EN 61000-4-2	Electrostatic Discharge (ESD): 8 kV air discharge, 4 kV contact discharge
Radiated Susceptibility	EN 61000-4-3	Radio-Frequency Electromagnetic Field Susceptibility Test-RS
Surge (transient)	EN 61000-4-5	Surge Immunity Test: Differential Mode 6 kV, Common Mode 18 kV
Conducted immunity	EN 61000-4-6	Conducted Radio Frequency Disturbances Test-CS
Power frequency magnetic field	EN 61000-4-8	Power Frequency Magnetic Field Test
Voltage dips and interruption	EN 61000-4-11	Voltage Dips
Immunity of lighting equipment	EN 61547	Electromagnetic Immunity Requirements Applies To Lighting Equipment
Oscillatory wave immunity	EN 61000-4-12	Oscillatory Waves Immunity Test
Insulation	I/P-O/P, I/P-FG, O/P-FG:100MΩ / 500VDC / 25°C/ 70% RH	
Dielectric strength	I/P-O/P:3.75kVac I/P-FG:1.5kVac O/P-FG:500Vac I/P-DIM&Vaux:3.75kVac O/P-DIM&Vaux:1.5kVac DIM&Vaux-FG:1.5kV	
Ground resistance	<0.1Ω, 25A/1min	
Leakage current	<0.75mA 277Vac	

Note: The power supply complies with relevant EMC standards. As part of the terminal equipment system, EMC needs to be reconfirmed in conjunction with the entire system.



Characteristics Curve:

Vin	Peak current	Duration (@10% peak current)	Duration (@50% peak current)
120Vac	32.1A	346us	165us
230Vac	55.5A	352us	172us
277Vac	56.3A	335us	175us

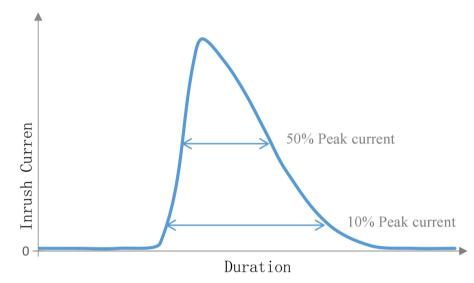


Fig. 1. Inrush Current VS Duration

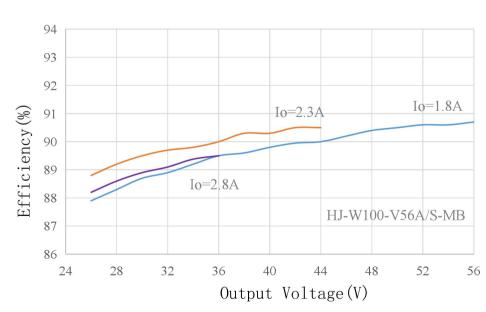


Fig. 2. Efficiency VS Output Voltage



Characteristics Curve:

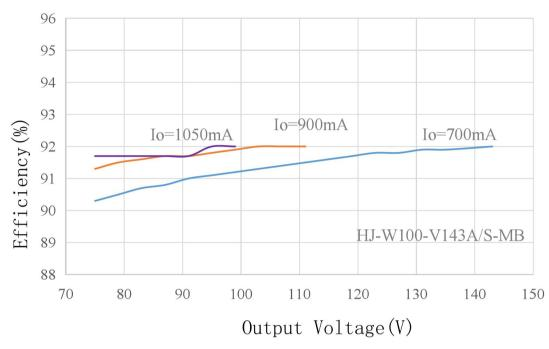


Fig. 3. Efficiency VS Output Voltage

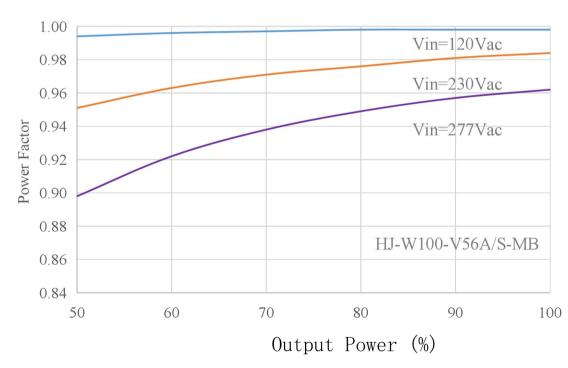


Fig 4. Power Factor VS Output Power



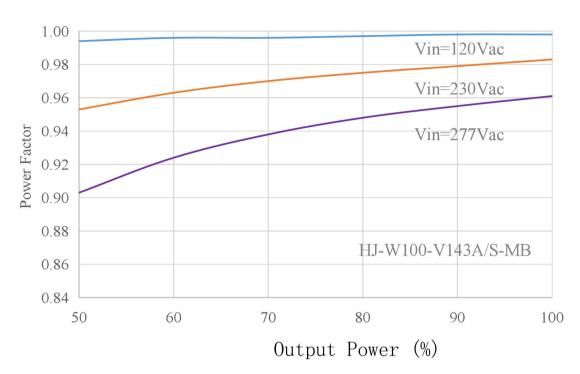
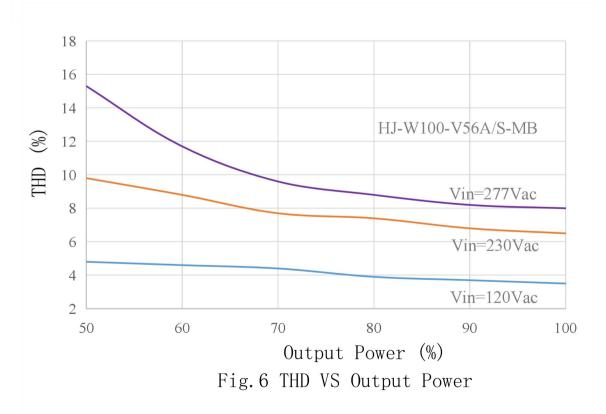
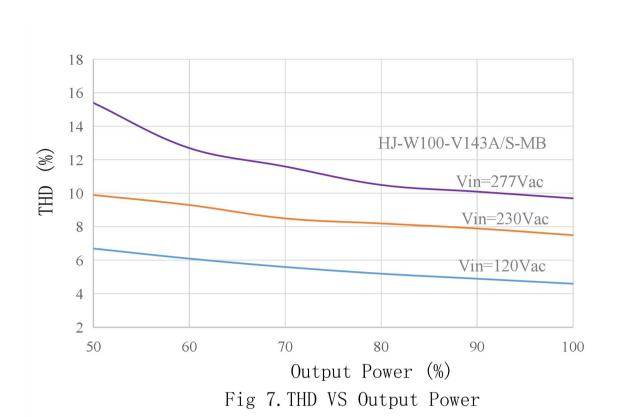


Fig 5. Power Factor VS Out Power





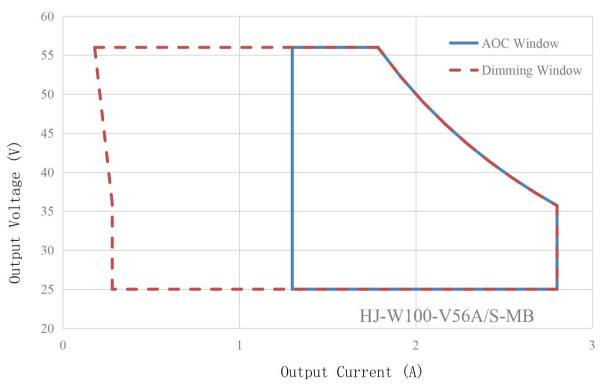


Fig 8. Output Voltage VS Output Current (Dimming/AOC Window

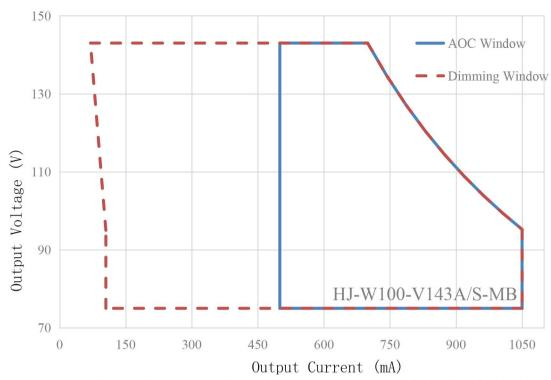
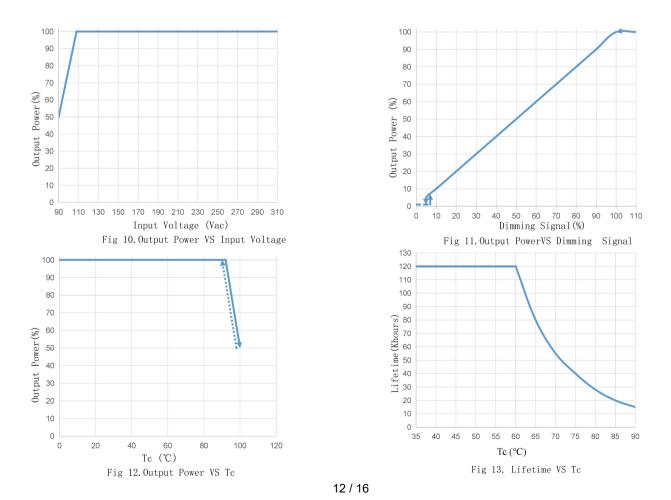


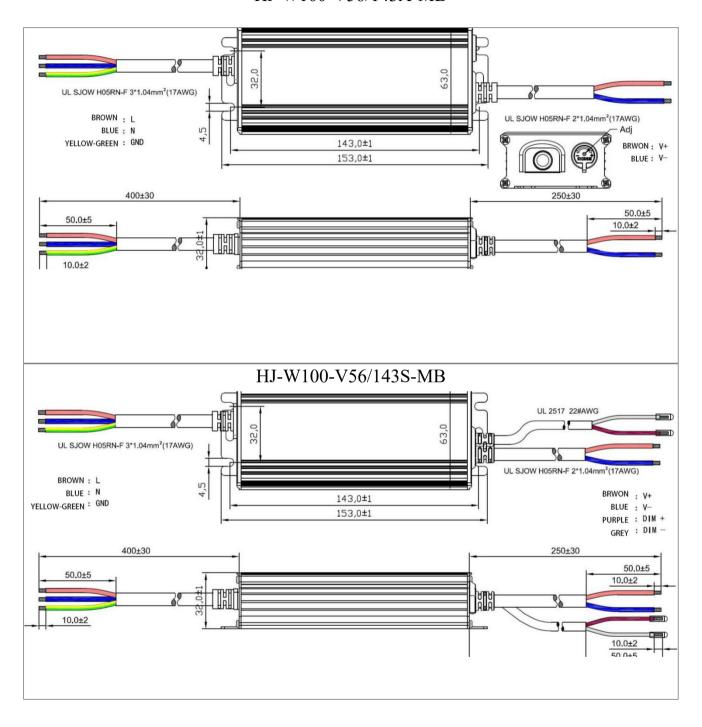
Fig 9. Output Voltage VS Output Current (Dimming/AOC Window)





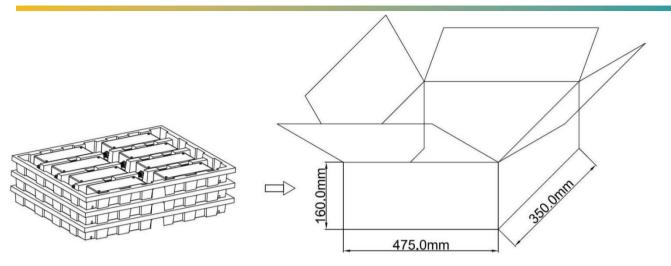
Mechanical Specification:

HJ-W100-V56/143A-MB





Packaging:



Packaging Description:

- The external dimensions of the packaging box (unit: mm) are: Length x Width x Height = $475 \times 350 \times 160$;
- ➤ Each box contains24 units, arranged in3 layers with8 units per layer. The gross weight is15Kg;
- > Net weight per unit: 585g;
- > The packaging box includes product name, model, manufacturer's identification, quality department's inspection certificate, manufacturing date, and other information.

Shipping:

The packaging is suitable for transportation by car, ship, and airplane. During transport, it should be protected from moisture, sunlight, and handled with care during loading and unloading.

Storage:

Product storage should comply with the provisions of GB 3873-83.

Products stored for more than 1 year should undergo re-inspection, and only after passing the inspection can they be used.

RoHS:

The product complies with the European Union RoHS Directive (2011/65/EU) and the European Parliament Amendment 2015/863/EU.



Update History:

Versions	Description of Update	Update Date	Note
V00	Initial release	2023.08.25	

Edit	Audit	Approval